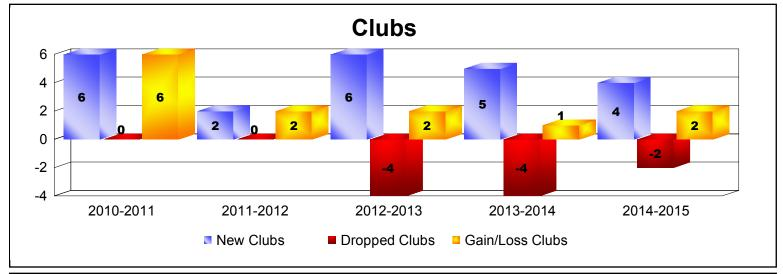
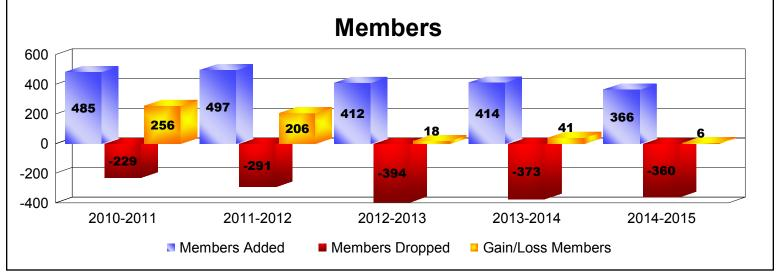
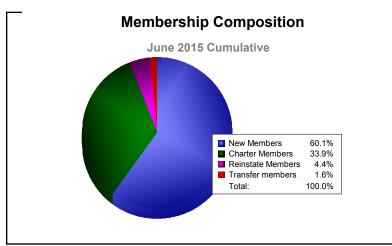
District 318 C

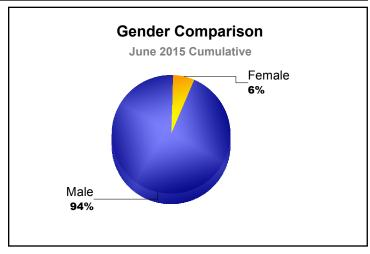
As of June 2015 Cumulative

Year	New Clubs	Dropped Clubs	Gain/ Loss Clubs	New Members	Charter Members	Reinstate Members	Transfer Members	Total Member Added	Total Members Dropped	Gain/ Loss Members
2010-2011	6	0	6	324	139	21	1	485	-229	256
2011-2012	2	0	2	441	48	7	1	497	-291	206
2012-2013	6	-4	2	256	141	14	1	412	-394	18
2013-2014	5	-4	1	249	154	5	6	414	-373	41
2014-2015	4	-2	2	220	124	16	6	366	-360	6
Average	5	-2	3	298	121	13	3	435	-329	105









MBR0065 Page 1 of 1 7/23/2015 9:11:11AM